


Retro Bunting

v11924

Cut simple streamers using the template and assembled with special double-sided tape onto paper yarn.


Comment faire




Draw the steamer using the pattern. Cut out six different streamers.



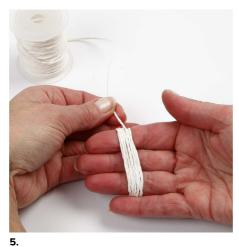




Attach double-sided adhesive tape to the back.



Fold the top edge of the streamer around the paper yarn and fix in place.



TASSEL: Wrap approx. 1m of paper yarn around three fingers.



Put a piece of paper yarn through the middle and tie a knot.









7. Wrap paper yarn around a tassel horizontally and tie a double knot.

Cut the tassel open. Moisten it with your fingers to smoothen it.

